

Aluminum electrolytic capacitors

Series/Type: B43888

The following products presented in this data sheet are being withdrawn.

Ordering Code	Substitute Product	Date of Withdrawal	Deadline Last Orders	Last Shipments
B43888G9335M008		2023-09-01	2023-09-15	2024-03-15
B4388G9335M004	-	2023-09-01	2023-12-15	2024-03-15
B43888G9335M002	-	2023-09-01	2023-12-15	2024-03-15



Ordering Code	Substitute Product	Date of Withdrawal	Deadline Last Orders	Last Shipments
B43888G9335M000	-	2023-09-01	2023-12-15	2024-03-15
B43888G5335M008	-	2023-09-01	2023-12-15	2024-03-15
B43888G5335M004	-	2023-09-01	2023-12-15	2024-03-15
B43888G5335M002	-	2023-09-01	2023-12-15	2024-03-15
B43888G5335M000	-	2023-09-01	2023-12-15	2024-03-15
B43888G5226M000		2018-06-22	2018-09-30	2018-12-31
B43888G4336M000		2018-06-22	2018-09-30	2018-12-31
B43888G4335M008	-	2023-09-01	2023-12-15	2024-03-15
B43888G4335M004	-	2023-09-01	2023-12-15	2024-03-15
B43888G4335M002	-	2023-09-01	2023-12-15	2024-03-15
B43888G4335M000		2023-09-01	2023-12-15	2024-03-15

Please contact your nearest TDK sales office if you need support in selecting a suitable substitute. The addresses of our worldwide sales network are presented at www.tdk-electronics.tdk.com/sales.

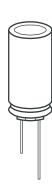


Long-life grade capacitors

Applications

Construction

Delivery mode









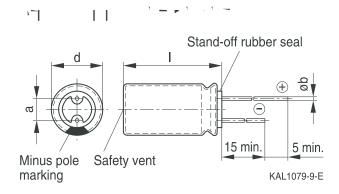
Specifications and characteristics in brief

1 ., -1	. •
- ρ-e - e - e	±
, ρ δ	≤ ,
	$I_{leak} = 0.03 \mu\text{A} \cdot \left(\frac{C_R}{\mu F} \cdot \frac{V_R}{V}\right) + 15 \mu\text{A}$
, e e _	≤ <u> </u>
•	$ \Delta \cdot \leq \Delta \cdot \Delta \cdot$
	_ ≤, ρ €,
	$ \Delta . \leq \rho $
	$g, \qquad \qquad$
	Σ - · · · · · · · · · · · · · · · · · ·
$e_n - \rho e_n e_n$	



Dimensional drawings

With stand-off rubber seal



Dimensions and weights

4 . " . 11	1		1	ρρ, _ 'ι
<u> </u>		_ ± ,		1
		F	± .,	~
		-	± .,	
- r		-	± .,	~
- r		-	± .,	
			<u> </u>	FF
			<u> </u>	· •
	F		_ ± _,	· =
_	F		- ± .	-
_	r		- ±.	-
-		· •	- ±.	





Overview of available types

				F		
	- 11	,, ×			1	
I	1	<u> </u>				
_				× ,	×	× ,
E-				×	× ,	×
7				×	× ,	×
		×	× ,	×	×	×
				_ , ×	_ , ×_	_ , ×
						_ , × ,
	×	×	×	×	_ , ×_ ,	, ×_
	×	×	_ , ×	×_	×	. ×
	_ , ×_	×	_ , × ,	×	. X	_ × ,
					- X ,	- ×,
	_ , × ,		. ×.	_ X ,	_ X,	_ ×
				- ×,	_ ×	
	, ×_	×	. × ,	_ ×		
			_ ×			
	_ × _	_ × _				






Technical data and ordering codes

· ·	×		P
	× .	_	,
	× × ×	r	
	X		
•=	X		
	×	_	
	- · × · ×	,	
	× ,		
	× . ×	-	
	- , × ,		1
	× × , × , × , × , × , × , × , × , × , ×		

Composition of ordering code





Technical data and ordering codes

	× × · · · · · · · · · · · · · · · · · ·		P
M		l ₁	
-	× ,	- ·	
· •	× ,		
, - =	×		
	<u>×</u>		
F	_ , X	,	
	_ , × ,	,	
	<u>×</u>		
		-	
	_ × _	_	
~_	_ X ,	,	
	_ ×		
-	X ,	_	
· •	× ,	,	
, ਦ	× ,	_	
	X_	F	
F	_ , X_	F	
	× -	,	
	× × ,	,	
	, X ,		
F .	- × -		
	_ X ,		,
~_	_ X	,	

Composition of ordering code






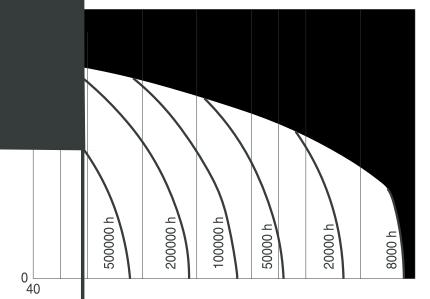
Technical data and ordering codes

°	× 1	•	P
. ,			
~	× .	,	
· •	X .	-	
, -	×		
	X		
•	×	•	
	_ , × ,	,	
	×	,	V
	_ X _		,
F '	_ X ,		
	_ X	,	

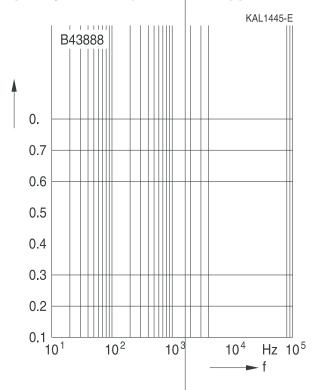
Composition of ordering code



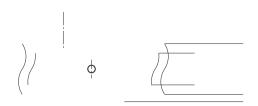
Usef



Frequency factor of permissible ripple current I_{AC} versus frequency f



Lead spacing 3.5 mm (\varnothing d = 8 mm)

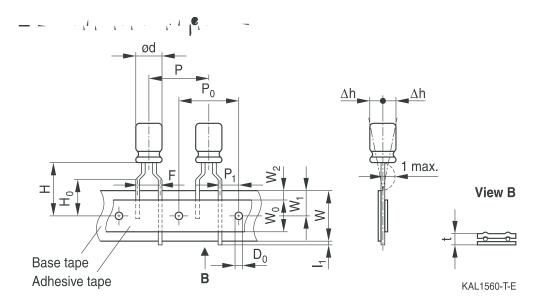


Adh

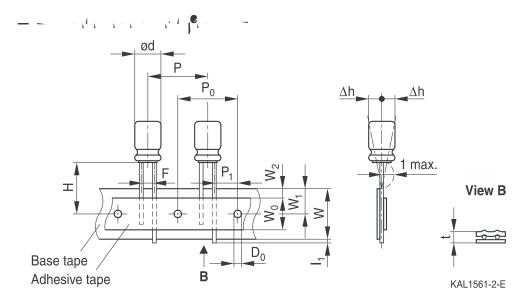




Lead spacing 5.0 mm (\emptyset d = 8 mm)



Lead spacing 5.0 mm (\varnothing d = 10 ... 12.5 mm)




Dimensions in mm

Ø		-				_	•				I	*	Δ	
_				· •				1		F				
	-	/ -		· •	, -	-	_	-		-	-		-	
		/ -		-			_	F -	F -	-				
€	, <u> </u>	± .,	± ,	l 1, 2	± ,		± ,	± .	± _	± ,		, I		± _

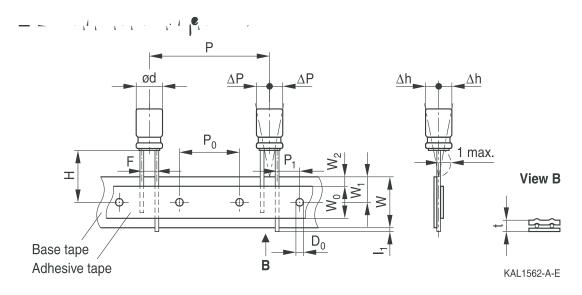
 $-\rho_{i}\cdot r_{i} = -r_{i} = -\rho_{i}\cdot r_{i} = -r_{i}\cdot r_{i} \times r_{$







Lead spacing 7.5 mm (\emptyset d = 16 ...18 mm)



Dimensions in mm

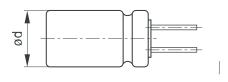
	<u> </u>														
Ø			•				-				I	-	Δ	Δ	
_		-		'	- r	, -	F		F -	~ -	-	2			· •
1	-	F	- ,	+	1 1, -	+		+	+	+		+	+	+	+
			~ -		1 , ,		' '				' '				
_ρ,.	1 ,		-1 -	ρ.,,	· "	. , ×	. ,	× , ,	1 -	_ ×	-	-			



Cut leads




With stand-off rubber seal



KAL1



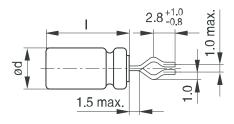




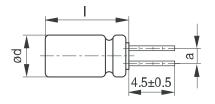
Kinked leads



With stand-off rubber seal

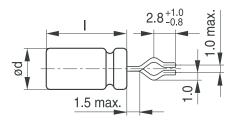


KAL1081-K

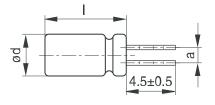


KAL1083-2

With flat rubber seal




KAL1082-T



KAL1084-A

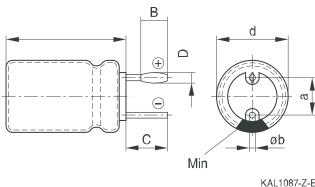
×	1 · "·
×	F -
_ , ×_	F -
_ , ×_,	F -
, X_	· •
×	· •
, × ,	· •
, × , ,	· •
_ X_	· •
_ X_,	· •
_ X	· F
_ X ,	· F
_ ×	1 F



Crimped leads

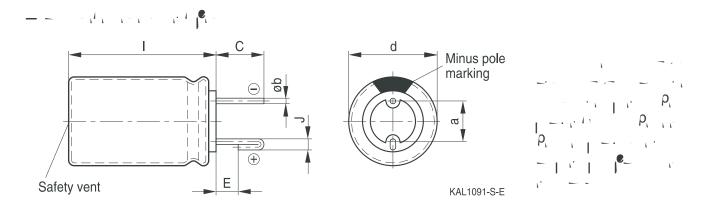


With stand-off rubber seal



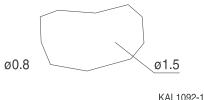
KAL1087-Z-E

J leads



Suggestion for PCB hole diameter

Suggestion for PCB hole di



KAL1092-1-E



± .

_ ± _

± . = ± .



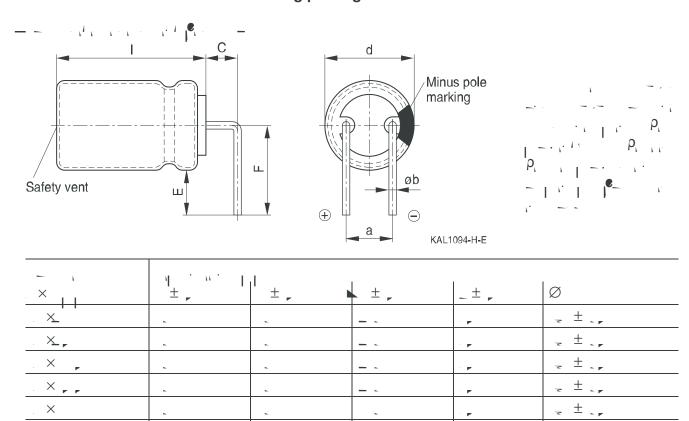
×_

X

_ ×

Long useful life - 105 $^{\circ}$ C

Bent 90° leads for horizontal mounting pinning



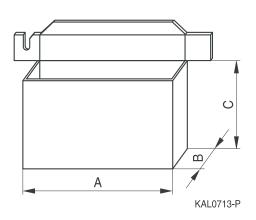
• • -	1				- ρ		
-------	---	--	--	--	-----	--	--





Packing units and box dimensions

Ammo pack




×	4 . ". 11			- • • • •
H	1-	1-	-	ρ
_ X	-			
×	•			· F
× .		. •	_	F
×	•	. •	_	F
_ , ×		. •	-	F
_ , × ,				F
<u> </u>		. •		
×		. •		
× ×		_		
_ ×_		. •		
- ×-		. •		- r
_ × _		_		





Cautions and warnings







Lona useful life - 105 $^{\circ}$ C

Product safety



, P ₁ •		e
1-1	P, - P-P-P, - P, P	
	[,] P, , P, -, , P	
ρ, , , , , , , , , , , , , , , , , , ,	$ \begin{array}{c ccccccccccccccccccccccccccccccccccc$	= 1 · · · · · · · · · · · · · · · · · ·
- ρ- •		$ \mathbf{q} \cdot \mathbf{r} = n \cdot \mathbf{q} $
1 · · · · · · · · · · · · · · · · · · ·	p en p en p =	. , . , . 1.
ρρ <u>•</u>	ρρ - Ι ρ - Ι	1 P
- r		ρ _ , , , , , , , , , , , , , , , , , ,







' b'le	- $n - n$.			
₁ · · · - · €		~ _,· · _ · • ·		
1	-ρ			
		e _pp_e, ,		
	· · · · · · · · · · · · · · · · · · ·	- e e		
Display of ordering codes for TDK Electronics products				
ρ , ρ , ρ , ρ , ρ , ρ , ρ , ρ , ρ , ρ ,				





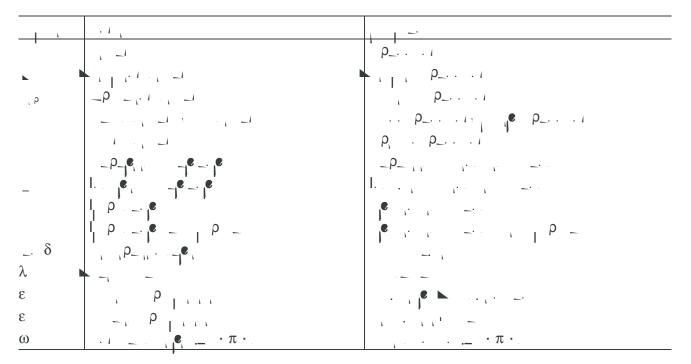
Symbols and terms

	. 1	
		-ρ-, ·· · · · · · · · · · · · · · · · · ·
	ρρ	
,ρ		
11 Δ		
Δ	η ρ – , ι	





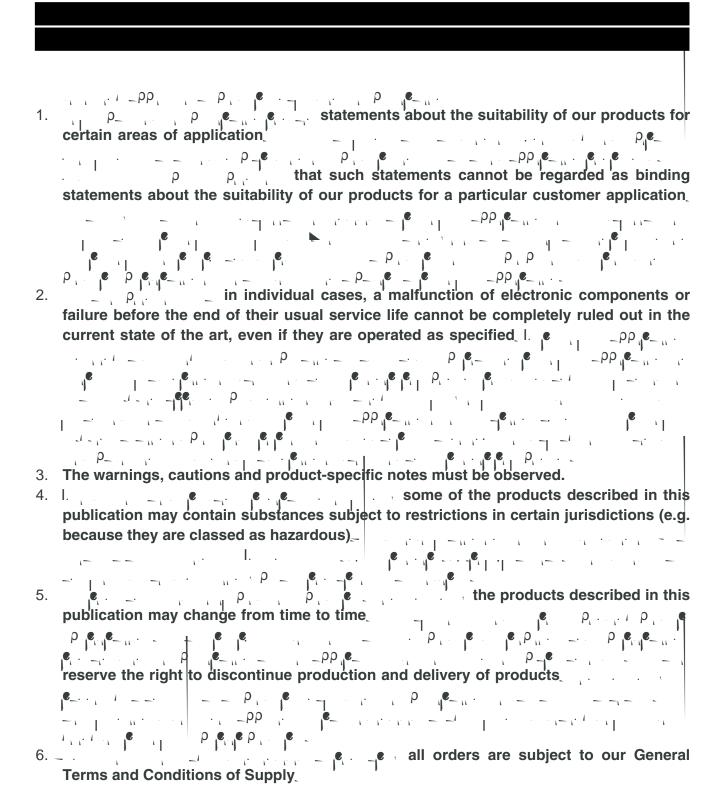




Note

$$\cdot$$
 4 \cdot 4 \cdot 7 \cdot 7







7. Our manufacturing sites serving the automotive business apply the IATF 16949 standard. The IATF certifications confirm our compliance with requirements regarding the quality management system in the automotive industry. Referring to customer requirements and customer specific requirements ("CSR") TDK always has and will continue to have the policy of respecting individual agreements. Even if IATF 16949 may appear to support the acceptance of unilateral requirements, we hereby like to emphasize that only requirements mutually agreed upon can and will be implemented in our Quality Management System. For clarification purposes we like to point out that obligations from IATF 16949 shall only become legally binding if individually agreed upon.

